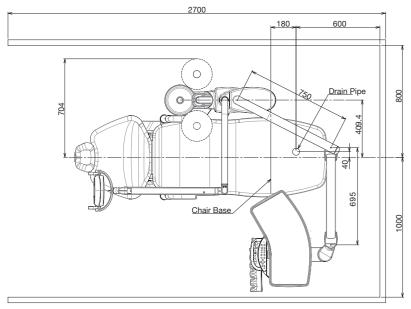
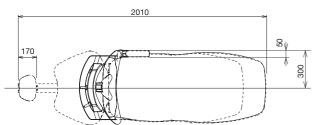
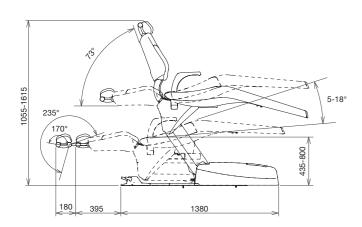
#### Dimensions









Unit: mm Tolerance in dimensions: ±10%

Names of Components
Dental Unit : CLESTA II
CELEB
Dental Chair: CLESTA II CHAIR
CELEB CHAIR
CLESTA II CHAIR (EURUS TYPE)
Dental Light : EURUS LIGHT
900 LED LIGHT
300 LED LIGHT

http://www.takarabelmont.co.jp/global/dental/

TAKARA BELMONT CORPORATION 2-1-1, HIGASHISHINSAIBASHI, CHUO-KU, OSAKA, 542-0083, JAPAN +81-6-6213-5945

The specifications and colors are subject to change without notice.





# CLESTA II CHAIR



## Smooth and Relax

The **hydraulic mechanism** ensures smooth and quiet movement of the joints and provides a comfortable feeling for patients.

#### Features



Unique low patient entry seat position along with a 200 kg patient lifting capability is one of the most versatile chairs in the market place.



#### Double articulating headrest

The precise positioning of the headrest can be set in **7.5 degree increments** accommodating a wide range of patient types. The height adjustment for taller patients can be easily positioned with **very little effort** from the operator.



### Rotating armrest

The armrests are designed with a length and shape that makes it easy for patients to hold and the side-rotating mechanism helps elderly patients mount and dismount the chair with ease.



#### Chair stick switch

The dental chair can be entirely manipulated in a hands-free, hygienic and intuitive manner using only the operator's foot ( patent pending).

#### Color variations

The colors come in four themes: warm, cool, earth and vitamin. Any choices from these leather colors should match the interior appointments of your clinic. The upholstery can be chosen from seam, seamless and luxury type.

#### [ Seam & Seamless ] Warm Color Cool Color Seam [ Sky Blue ] Light Blue Light Gray Earth Color Ash Gray Aldo Blue Vitamin Color Scarlet Red Mandarin Orange Lemon Yellow Sky Blue Seamless [ Sky Blue ] [Luxury]





#### CLESTA II UNIT

### Compact unit supports versatile treatment styles

- -Programmed micromotor setting ( E Type )
- -Programmed scaler setting (E Type)
- -Doctor preset setting for 4 groups of combination
- -Large operator's table -Light: EURUS LIGHT 900 LED LIGHT 300 LED LIGHT

Unit : CLESTA II Holder Type Chair: CLESTA II (EURUS Type) Light: EURUS LIGHT

